Household Recycling Survey 2021 Results



Council on Recycling September 1, 2022

Survey Design

- Conducted approx. every 5 years since 2006
- Questionnaire mailed to 2,000 randomly sampled residents. 3
 mailings total with an initial \$2 incentive
- 48% response, collected April July 2021
- Skewed towards homeowners and older residents



Recycling Accessibility, Behavior, & Motivations

Recycling Commitment and Services

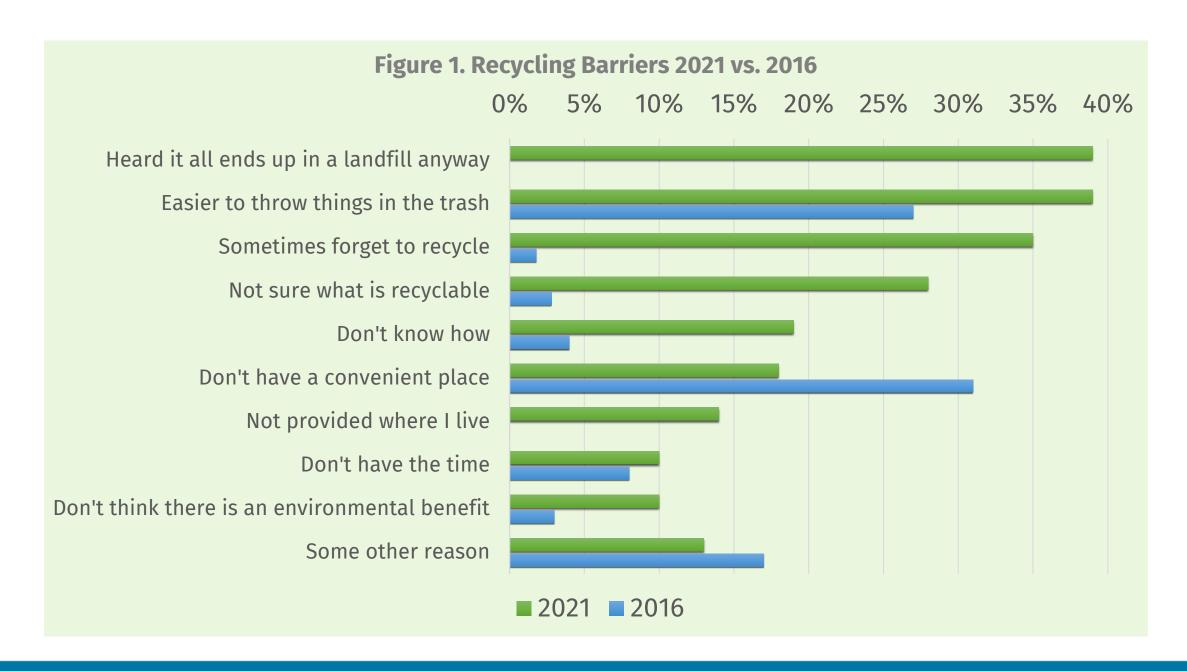
- 97% at least "somewhat committed" to recycling
- 75% "very" or "extremely committed

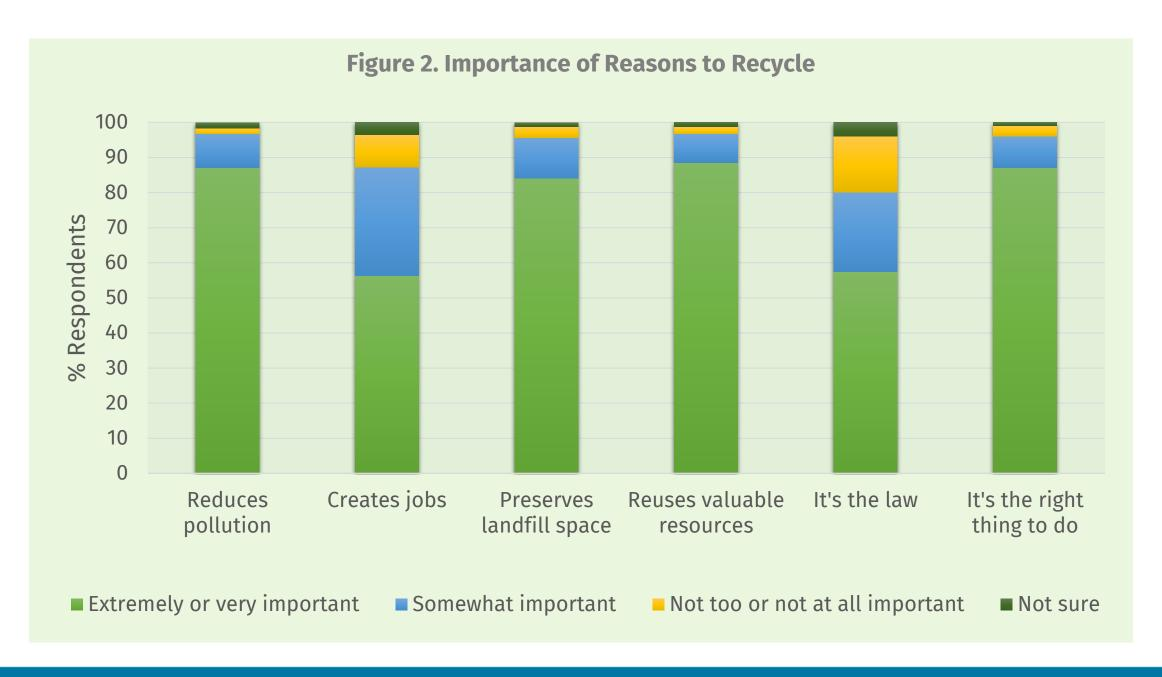
- 80% of respondents have curbside pickup
- Remainder either contract privately or take to drop-off site

Barriers to recycling and why it's important

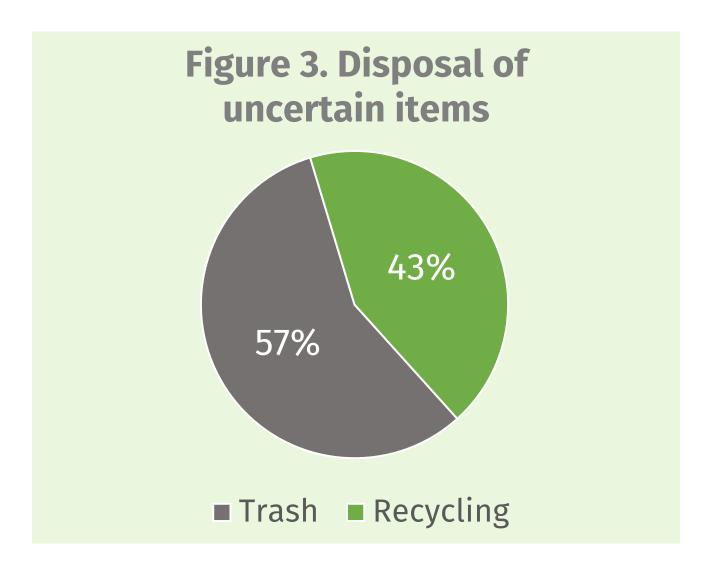
- 65% said they always recycle and did not select any barriers
- In 2016, 80% said they always recycle
- Nearly all barriers to recycling have risen since the last survey
- "Don't have a convenient place" fell by almost half

 Environmental reasons were rated as more important reasons to recycle than creating jobs or following the law





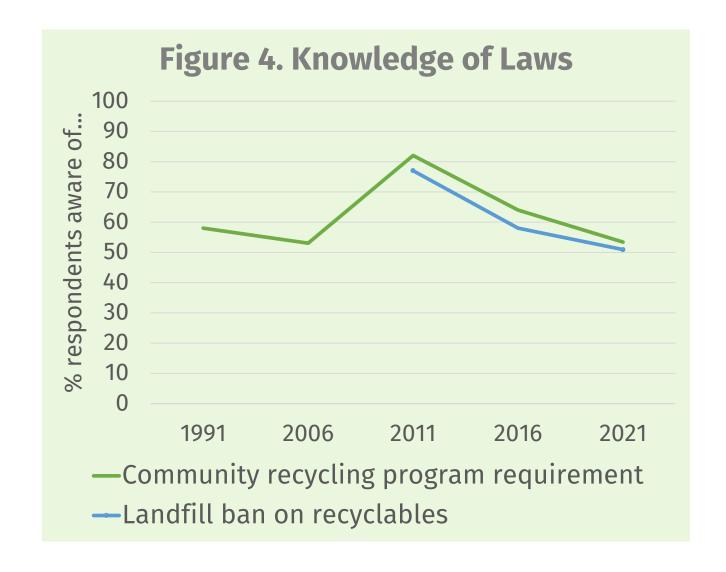
Avoidance of wish-cycling



Recycling Knowledge & Communication

Knowledge of Recycling Law

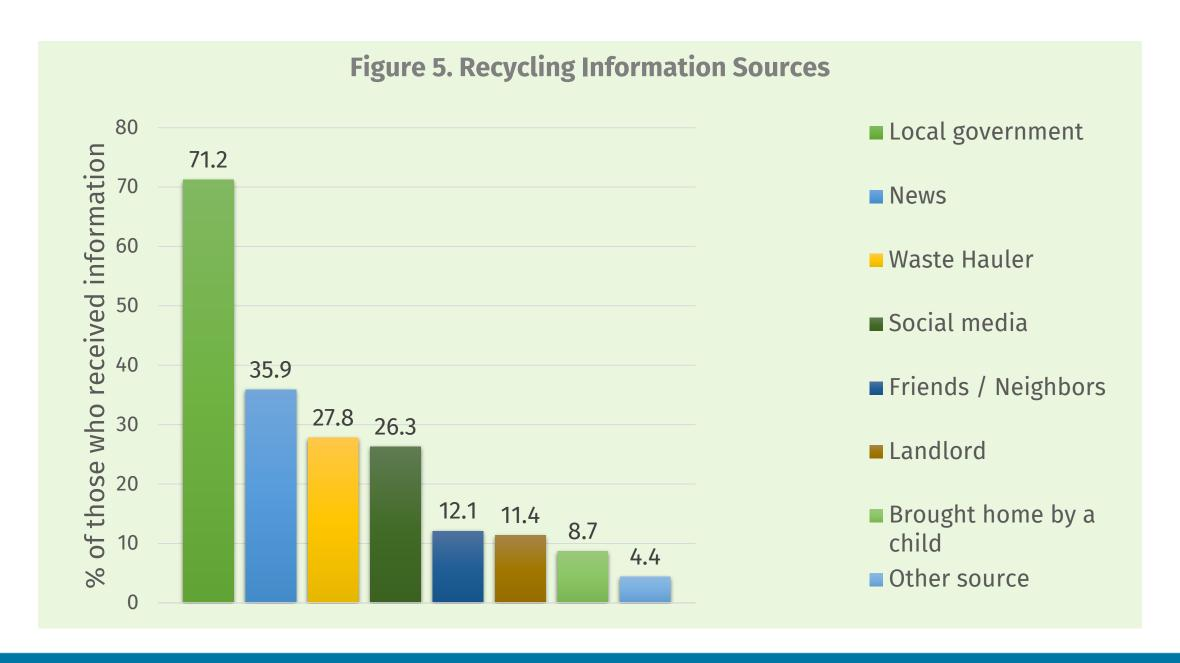
- 30% drop over past decade
- Respondents were asked for the first time if they were aware multi-family and non-residential properties must provide separate containers for trash and recycling. 55% reported that they were aware of the law

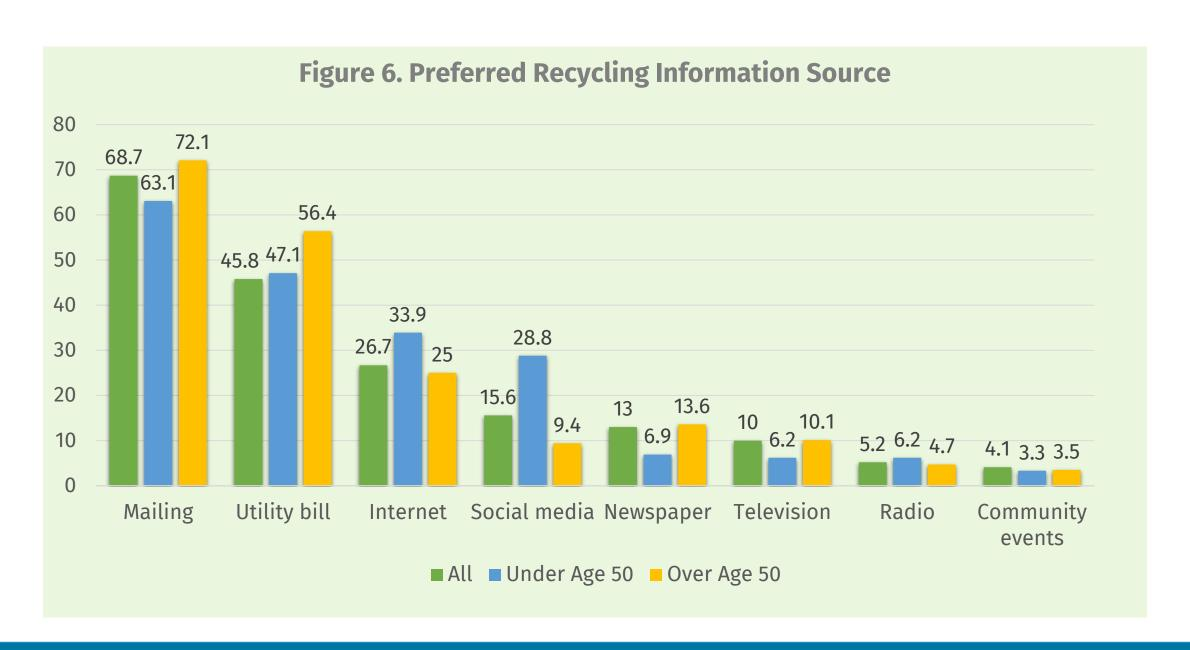


Actual vs. Preferred Recycling Info Sources

- 71% received recycling info in the past year, consistent with previous surveys
- Only 32% of renters indicated they received info from their landlord

- Receiving information via mail most popular source since 2011
- Respondents under 50 preferred the internet and social media more than those older than 50

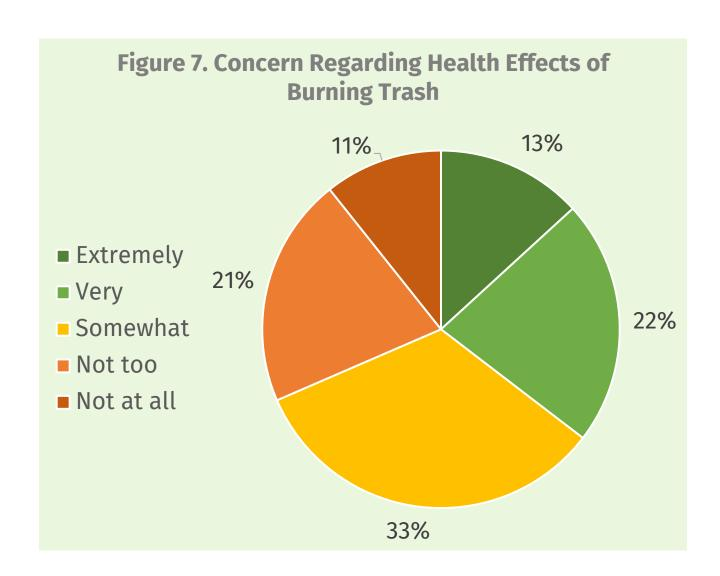




Backyard Burning, Food Waste, & Household Item Disposal

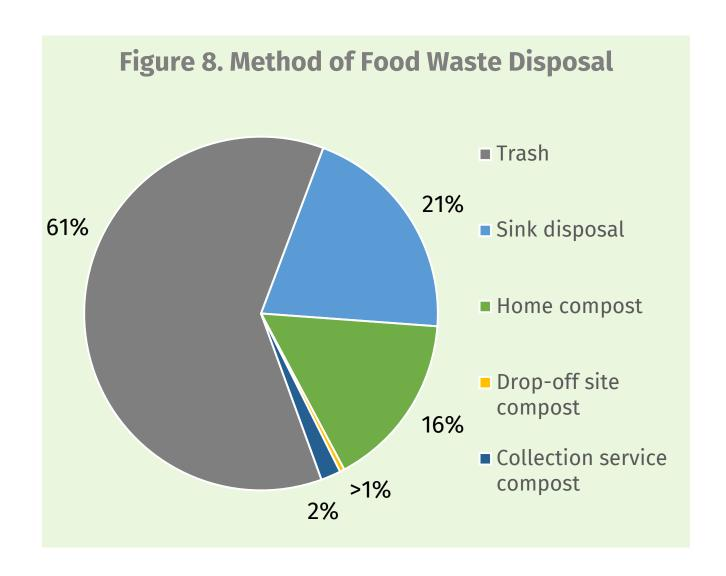
Backyard Burning

- 1/3 respondents legally burn leaves, grass, and brush
- No shift in attitudes on burning trash since 2011
- 7.3% burned recyclables in the past year
- 3.3% burned trash in the past year



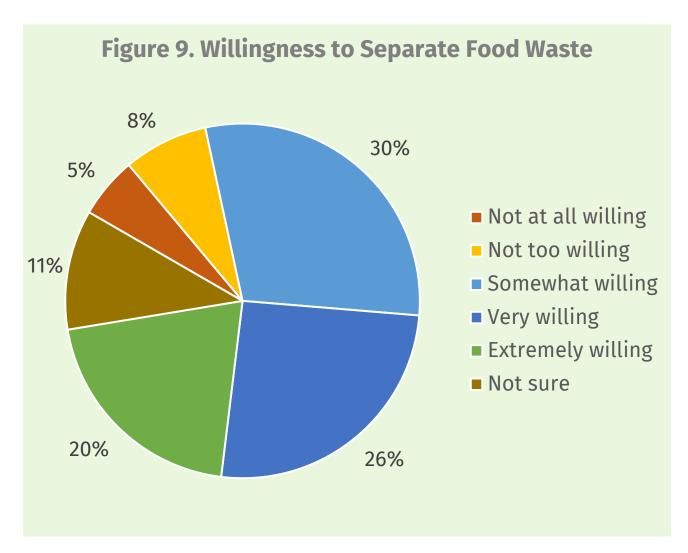
Food Waste Disposal

- First time respondents were asked about food waste
- Nearly 20% compost in some format
- 30% in both northern and rural areas compost



Food Waste Separation

 Over 92% of respondents aged 19-29 were at least somewhat willing to separate food waste, compared to the overall average of 76%

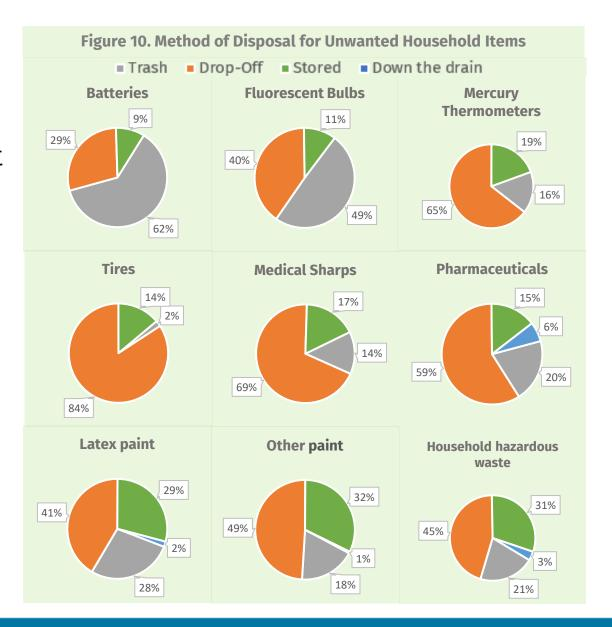


Household Item Disposal

Table 1.	
Material Type	% of respondents who disposed of material in the last 12 months
Household batteries	85%
Pharmaceuticals	60%
Fluorescent bulbs	57%
Household hazardous waste	47%
Latex paint	45%
Other paint	39%
Tires	34%
Medical sharps	25%
Mercury thermometers	13%

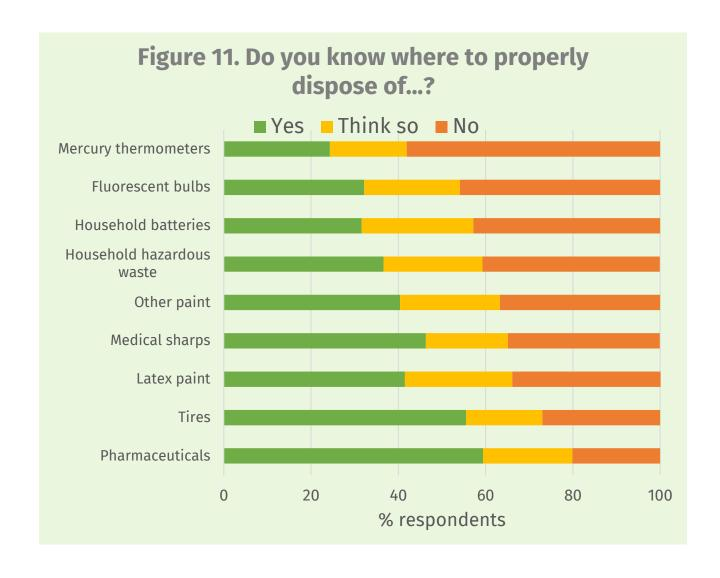
- Disposal consistent with 2016 survey
- Batteries and bulbs are most likely to be thrown in the trash. They are also the first and third most common material handled
- Drop-off of pharmaceuticals rose 20% since 2011

Table 1.	
Material Type	% of respondents who disposed of material in the last 12 months
Household batteries	85%
Pharmaceuticals	60%
Fluorescent bulbs	57%
Household hazardous waste	47%
Latex paint	45%
Other paint	39%
Tires	34%
Medical sharps	25%
Mercury thermometers	13%



Disposal Knowledge

- Over 50% confident disposing pharmaceuticals and tires
- Only 32% confident disposing of batteries
- Younger respondents less confident on battery disposal
- Respondents who heard about electronics recycling in the past year were more likely to know how to manage batteries



Conclusions

Key Takeaways

Areas of concern

- 40% heard recyclables end up in the landfill
- Decline of recycling law knowledge
- Only 1/3 renters receive recycling info from landlord
- Limited confidence disposing of household items

Areas of progress

- Convenience of recycling is less of a barrier
- Drop-off disposal of pharmaceuticals up 20% in past decade
- Over 75% at least somewhat willing to separate food waste

Key Takeaways

Recycling commitment remains high

 Environmental responsibilities cited as most important reasons to recycle

Respondents continue to prefer recycling info via mail

CONNECT WITH US



Jennifer Semrau

<u>Jennifer.Semrau@wisconsin.gov</u>

608-381-0960









